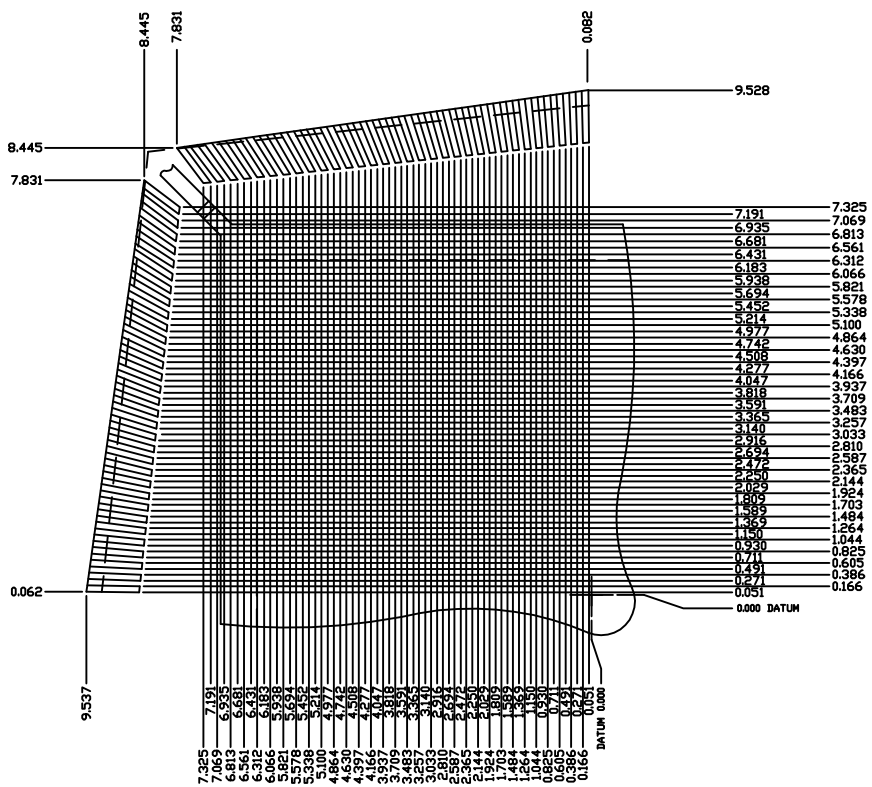

LEAD TIP DESIGN

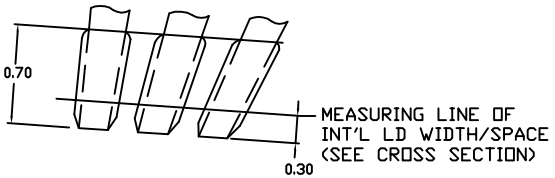

ANAM REQUIREMENT FOR LEAD WIDTH & SPACE
THE DIMENSIONS TO BE MEASURED
AT 0.30 BACK FROM LEAD TIP.

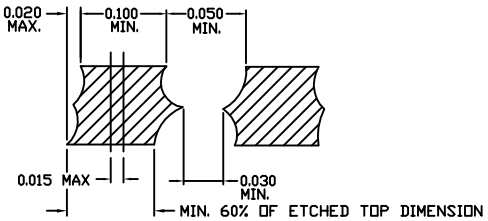

LEAD CROSS SECTION
SCALE: NONE

SPECIAL NOTE:
THIS DRAWING AND INFORMATION HEREIN IS THE PROPERTY OF ANAM/AMKOR AND IS TO BE USED IN STRICT CONFIDENCE. THIS DRAWING SHALL NOT BE REPRODUCED, COPIED, OR GIVEN TO ANY THIRD PARTY WITHOUT EXPRESS WRITTEN PERMISSION FROM ANAM/AMKOR.

ANAM/AMKOR CONFIDENTIAL

TITLE	LEADFRAME, 256 LEAD, TQFP, 14.0 X 14.0 MM PAD, 28 X 28 MM BODY, ETCHED, DOUBLE RING PLATING.	
SIZE A1	DWG NO. 37939	REV. 02
SCALE 20/1		SHEET 3 of 3